# **SIEMENS**

### Data sheet

## 3VA1140-4EE46-0AA0



CIRCUIT BREAKER 3VA1 IEC FRAME 160 BREAKING CAPACITY CLASS S ICU=36KA @ 415 V 4-POLE, LINE PROTECTION TM220, ATFM, IN=40A OVERLOAD PROTECTION IR=28A ...40A SHORT CIRCUIT PROTECTION II=10 X IN NEUTRAL UNPROTECTED CABLE CONNECTION

Figure similar

Model		
product brand name		SENTRON
Product designation		Molded case circuit breaker
Design of the product		Line protection
Product variations		General Applications
Ground fault monitoring version		Without
Design of the auxiliary release		Without auxiliary release
Design of the auxiliary switch		Without
Design of the operating mechanism		toggle handle
Type of the driving mechanism / motor drive		No
Design of the overcurrent release		TM220
General technical data		
Number of poles		4
Trip class / of the L-trip / with I2t characteristic / initial value		1
Trip class / of the L-trip / with I2t characteristic / Full- scale value		1
Mechanical service life (switching cycles) / typical		15 000
Voltage		
Insulation voltage / Rated value	V	800
Distantion class		
Protection class Protection class IP		IP40
Protection class IP / on the front		IP40
Protective function of the overcurrent release		
		LI

Switching capacity class of the circuit breaker Dissipation		S
Active power loss		
• maximum	W	10.8
Electricity		
Continuous current / Rated value / maximum	А	160
Continuous current / Rated value	А	40
Adjustable response value current		
<ul> <li>of the current-dependent overload release / Full-scale value</li> </ul>	A	40
Main circuit		
Operating voltage		
• with AC / at 50/60 Hz / Rated value	V	690
<ul> <li>for DC / Rated value</li> </ul>	V	600
Operating current		
• at 40 °C / Rated value	А	40
• at 50 °C / Rated value	A	40
● at 55 °C / Rated value	А	39
• at 60 °C / Rated value	A	39
● at 65 °C / Rated value	А	38
● at 70 °C / Rated value	А	37
Auxiliary circuit		
Number of CO contacts / for auxiliary contacts		0
Suitability		
Suitability for use		system protection
Adjustable parameters		
Adjustable response value current		
<ul> <li>of S-trip / with standard characteristic / initial</li> </ul>	А	400
value		
<ul> <li>of S-trip / with standard characteristic / Full- scale value</li> </ul>	A	400
<ul> <li>for N-conductor protection / initial value</li> </ul>	A	0
<ul> <li>for N-conductor protection / Full-scale value</li> </ul>	A	0
Adjustable response value current / of the current-	А	28
dependent overload release / initial value		
Product details		
Product component		
Trip indicator		No
● display		No

Voltage trigger		No
undervoltage release		No
<ul> <li>undervoltage release</li> <li>undervoltage release with leading contact</li> </ul>		No
Product property		
for neutral conductors /		No
upgradeable/retrofittable / Short-circuit and		
overload proof		
Product expansion / optional / motor drive		Yes
Product function		
Product function		
<ul> <li>Intrinsic device protection</li> </ul>		Yes
<ul> <li>communication function</li> </ul>		No
<ul> <li>Phase failure detection</li> </ul>		No
<ul> <li>other measurement function</li> </ul>		No
Accessories		
Manufacturer article number / of the supplied basic		3VA1140-4EE46-0AA0
switch		
Short circuit		
Operational short-circuit current breaking capacity		
(Ics)		
• at 240 V / Rated value	kA	55
• at 415 V / Rated value	kA	36
• at 440 V / Rated value	kA	25
• at 500 V / Rated value	kA	15
• at 690 V / Rated value	kA	5
Maximum short-circuit current breaking capacity (Icu)		
• at 240 V / Rated value	kA	55
• at 415 V / Rated value	kA	36
• at 440 V / Rated value	kA	25
• at 500 V / Rated value	kA	16
• at 690 V / Rated value	kA	7
Short-circuit current making capacity (Icm)		
• at 240 V / Rated value	kA	121
• at 415 V / Rated value	kA	75.6
• at 440 V / Rated value	kA	52.5
• at 690 V / Rated value	kA	7.5
Connections		
Arrangement of electrical connectors / for main		Front terminal
current circuit		
Type of connectable conductor cross-section		
<ul> <li>of the round conductor terminal / stranded</li> </ul>		1 x (1.5 - 70 mm²)

Type of electrical connection / for main current circuit				Box terminal			
echanical Design							
Height		mm		130			
Vidth			mm		101.6		
Depth			mm		70		
Mounting type				fixed mounting			
Net weight		g		1 200			
nvironmental conc	litions						
Ambient temperature	9						
• during operation / minimum		°C		-25			
<ul> <li>during operation</li> </ul>	on / maximum		°C		70		
<ul> <li>during storage</li> </ul>	/ minimum		°C		-40		
<ul> <li>during storage</li> </ul>	/ maximum		°C		80		
ertificates							
Equipment marking							
<ul> <li>acc. to DIN EN</li> </ul>	l 61346-2				Q		
• acc. to DIN EN	81346-2				Q		
General	EMC	Declaration	n of	Tes	t	Shipping Ap	proval
Product		Conformity	'	Cer	tificates		
Approval							
EHC	<u>other</u>	EG-Konf.			ype Test ificates/Test Report	JÅ DNV DNV	GL
Shipping Approval	other						
Lloyd's Register	other						
LRS							

#### Further information

Information- and Downloadcenter (Catalogs, Brochures,...) http://www.siemens.com/lowvoltage/catalogs

Industry Mall (Online ordering system)

https://eb.automation.siemens.com/mall/en/WW/Catalog/Product/3VA11404EE460AA0

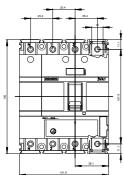
Service&Support (Manuals, Certificates, Characteristics, FAQs,...) http://support.automation.siemens.com/WW/view/en/3VA11404EE460AA0/all

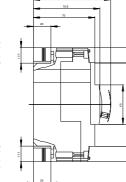
Image database (product images, 2D dimension drawings, 3D models, device circuit diagrams, ...) http://www.automation.siemens.com/bilddb/cax\_en.aspx?mlfb=3VA11404EE460AA0

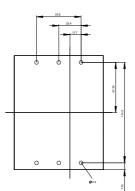
#### CAx-Online-Generator

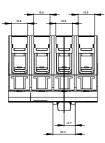
http://www.siemens.com/cax

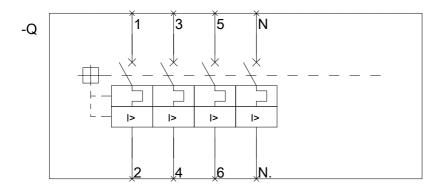
Tender specifications http://ausschreibungstexte.siemens.com/tiplv











3VA1140-4EE46-0AA0 Page 5/6

last modified:

04.05.2015